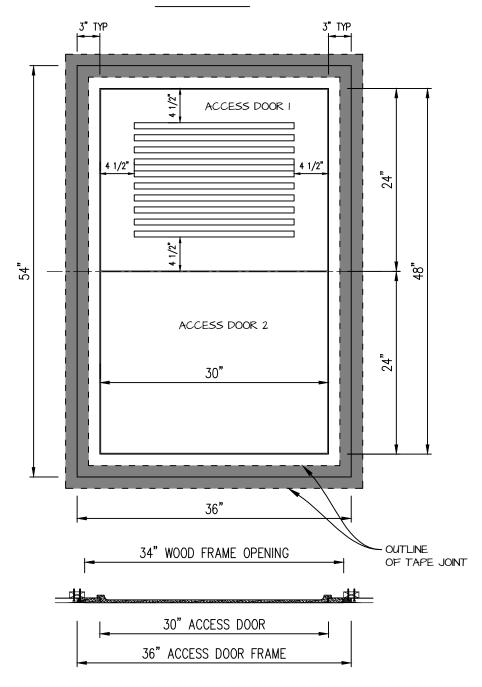
POP OUT SQUARE CORNER ACCESS PANEL 30"x48" GFRG-SQ-583048 (Custom 2 Doors with Louvers)

TOP VIEW





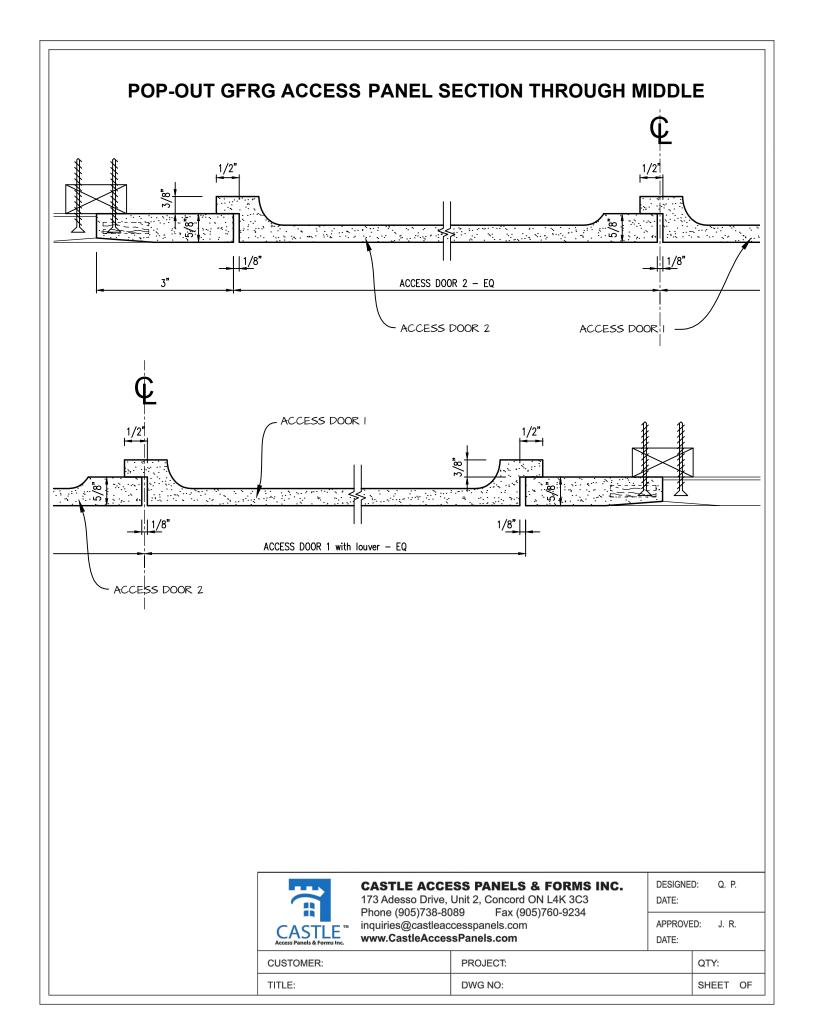
CASTLE ACCESS PANELS & FORMS INC.

173 Adesso Drive, Unit 2, Concord ON L4K 3C3 Phone (905)738-8089 Fax (905)760-9234 inquiries@castleaccesspanels.com www.CastleAccessPanels.com

DESIGNED:	Q. P.
DATE:	
APPROVED:	J. R.

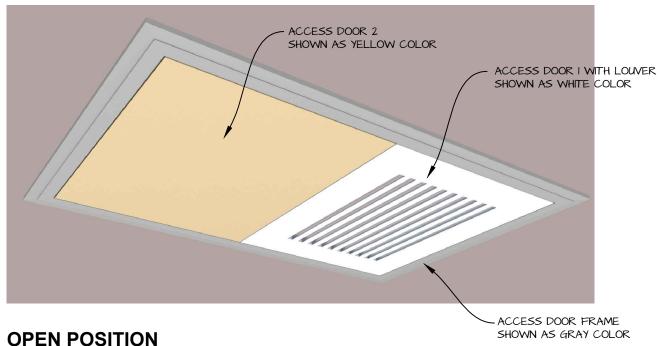
DATE:

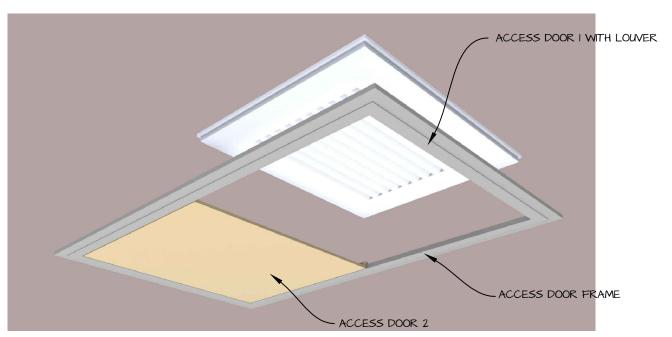
PROJECT: QTY: CUSTOMER: TITLE: DWG NO: SHEET OF



POP OUT SQUARE CORNER ACCESS PANEL 30"x48" GFRG-SQ-583048 (Custom 2 Doors with Louvers)

CLOSE POSITION







CASTLE ACCESS PANELS & FORMS INC.

173 Adesso Drive, Unit 2, Concord ON L4K 3C3 Phone (905)738-8089 Fax (905)760-9234 inquiries@castleaccesspanels.com www.CastleAccessPanels.com

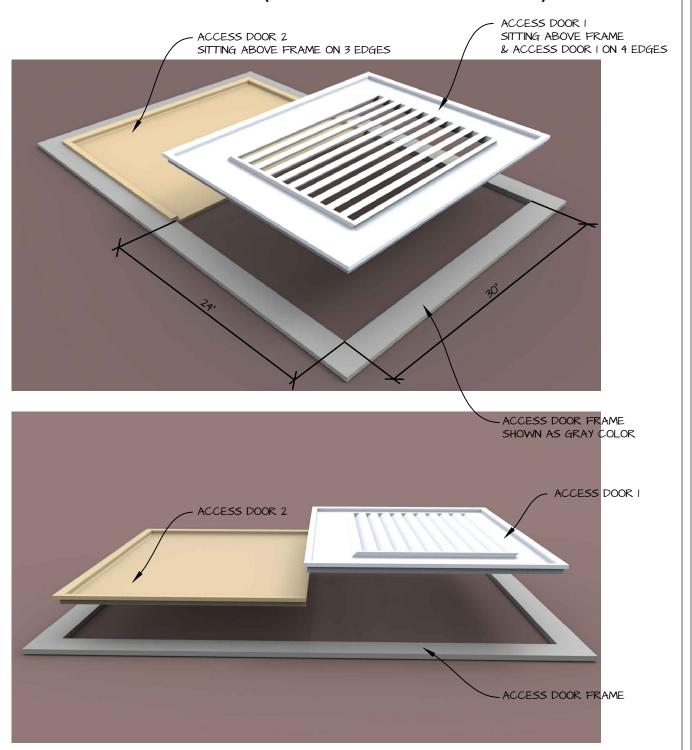
DATE:	
APPROVED:	J. R.
DATE:	

Q. P.

DESIGNED:

CUSTOMER:	PROJECT:	QTY:	
TITLE:	DWG NO:	SHEET OF	

POP OUT SQUARE CORNER ACCESS PANEL 30"x48" GFRG-SQ-583048 (Custom 2 Doors with Louvers)





CASTLE ACCESS PANELS & FORMS INC.

173 Adesso Drive, Unit 2, Concord ON L4K 3C3 Phone (905)738-8089 Fax (905)760-9234 inquiries@castleaccesspanels.com www.CastleAccessPanels.com

DATE:	Q. P.
APPROVED:	J. R.

DATE:

CUSTOMER:	PROJECT:	QTY:	
TITLE:	DWG NO:	SHEET OF	