



## HINGED Square or Radius Corner



POP-OUT
Round

√ Corporate √ Hospitality √ Retail √ Commercial √ Institutional √ Residental



**POP-OUT**Square or Radius Corner

- \* Glass Fiber Reinforced Cement \* Tapered Edge for Tape Joint
  - \* Concealed Hinged
  - \* Moisture Resistant
    - \* Easily textured
      - \* Single Trade Installation



## CASTLE GFRC ACCESS PANELS

## **TECHNICAL DATA**



1/8" to 3/16"

\* Fastener Test Pull Out (Wood Stud)

525 lb avg.

\* Fastener Test Pull Out (Metal Stud)

215 lb avg.

\* Fastener Push Through Test

350 lb avg.

0

0

\* Fuel Contribution (ASTM E84-80)

\* Flame Spread (ASTM E84-80)

\* Smoke Index (ASTM E84-80)

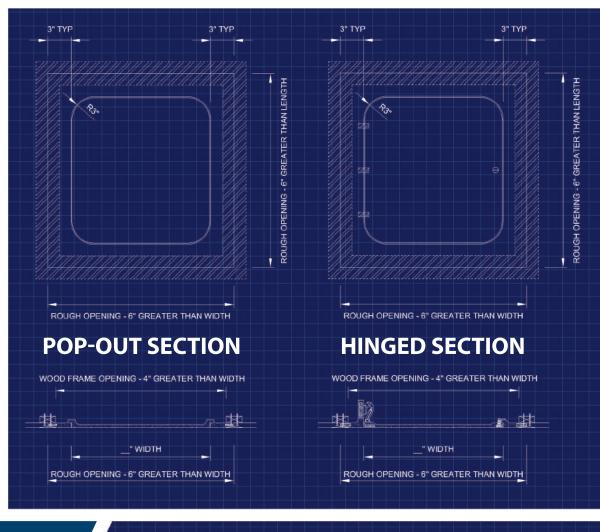
\* Combustion (ASTM E84-80)

Non-combustible

\* Class A non-rated

\* CSI Code

CSI #08310



- \* Glass Fiber Reinforced Cement
- \* ASTM E84-80 Class A Non-Rated
- \* Neoprene Gasket Available
- \* Custom Size Available
- \* Locks available as Slotted Cam Latch or Keyed Alike Cam Latch

PRODUCT CODE		DIMENSION	
POP-OUT	HINGED	ACCESS OPENING	ROUGH OPENING
GFRC - 580009	GFRC - HG- 580009	9" x 9"	15" x 15"
GFRC - 580012	GFRC - HG- 580012	12" x 12"	18" x 18"
GFRC - 580016	GFRC - HG- 580016	16" x 16"	22" x 22"
GFRC - 580018	GFRC - HG- 580018	18" × 18"	24" × 24"
GFRC - 580024	GFRC - HG- 580024	24" x 24"	30" x 30"



## **CASTLE ACCESS PANELS & FORMS INC**

ADDRESS: 173 Adesso Dr, Unit 2, Concord, ON L4K 3C3

PHONE: (905) 738-8089 FAX: (905) 760-9234

**WEBSITE:** www.castleaccesspanel.com **EMAIL:** sale@castleaccesspanel.com